
## COLOUR READER: SIMPLE PLUG-AND-PLAY





• When asked, calibrate device.



 Polish and clean the area near to the repair.



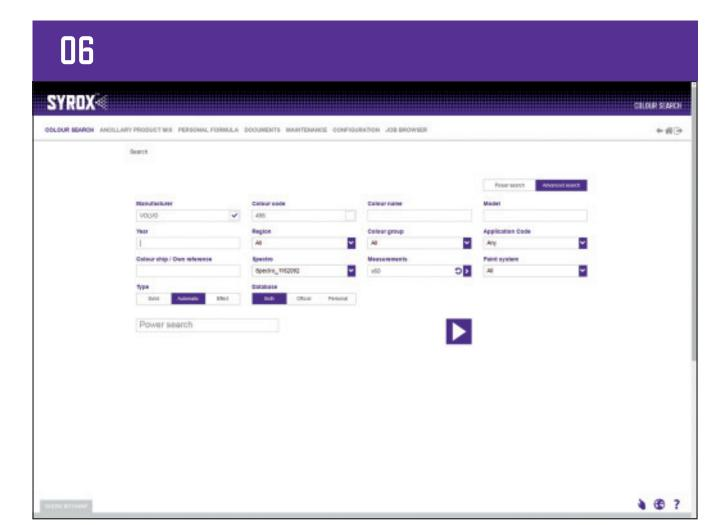
- Read the area 3x as requested by Colour reader.
- Lift and rotate device within the cleaned area for best measurement.



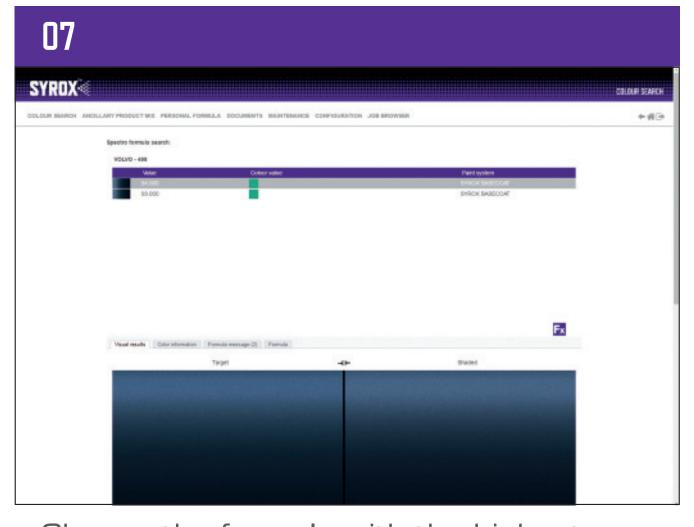
• Enter name & store measurement.



• Connect to PC.




- Select Measurement.
- Define Car Manufacturer & Colour Code.



• Choose the formula with the highest rating.



• Mix your colour.



• Spray.



WATCH THE TUTORIAL VIDEO AT WWW.SYROX.COM